





Our conservatory showroom, Rockingham Street

In most properties, a modern, new conservatory is the most cost effective way to achieve extra space. Whether you want a garden room, a playroom, a home office or even additional kitchen space, a conservatory gives you the space and the freedom to realise your plans.

At Sheffield Window Centre, we have been designing and installing conservatories for more than 30 years. We can provide expert advice and guidance to ensure that all our customers get the perfect space for them, in a size, style and finish that matches their home and their budget.

We are a local family business, established in 1975, manufacturing the finest products in the heart of Sheffield. Over the years, we have worked hard to build a reputation as the double glazing company that you can trust, offering beautifully crafted, custom made products, honest advice and first class customer service.

We pride ourselves on the fact that, if you contact us for a quote, you will always get our best price first time. All of our quotes are sent by post after a brief visit and we NEVER use pressure or sales gimmicks to sell our products.




Diagram 1: Steel reinforcement

We manufacture our conservatories using the market leading REHAU profile and we fully reinforce all of our conservatory frames (see diagram 1) so you can be assured that the quality of our product will match the quality of our service.

REHAU profile is produced in the UK and accredited to the very highest standards. It was developed in Germany by the same global polymer manufacturer that produces moulded bumpers for the likes of BMW and Mercedes and carries with it guarantees of unbeatable performance and long term durability.

Your new conservatory

Once you have decided on a new conservatory, you can choose from a simple Lean-To or a more complex Orangery, Edwardian or Victorian shape. Alternatively, you can create your own bespoke design with the help of our conservatory specialists. We have all the latest computer software available so that you can view the proposed design visualised on an image of your own house before making any decisions.

From the very first stages of design right through to finishing touches, we take care of planning permissions, electrics, plumbing, air-





conditioning, flooring (including under-floor heating), paving and steps if required, giving you a complete service for peace of mind. Our Conservatory Installations Manager will manage your project every step of the way and will keep in close contact so that you are kept fully informed of how your job is progressing.

All of our conservatories are made to measure. Each design is available in a wide range of frame colours, with either brick walls or panoramic frames, and you can even add glass detailing such as Georgian bars or bevelled glass to completely personalise your new room space. During construction we always take time to provide the best brick match available and take care of all finishing touches, including giving you a choice of colour finishes for handles, plug sockets and wall lighting to suit your conservatory design.

Roof choices

One of the biggest decisions to make when you're choosing a new conservatory is the style and design of the roof. A stunning glazed roof will let you look up at the stars, while a tiled roof will give you more the feel of a traditional extension. We offer a range of options from the

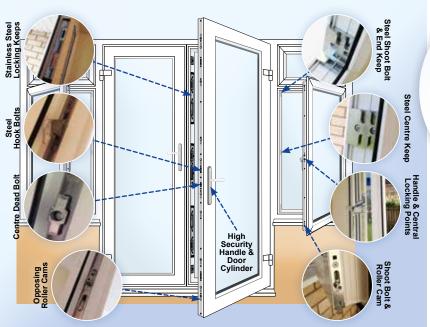


Diagram 2: Conservatory window and door security

industry's leading suppliers, so you can pick the one which suits your home and your lifestyle the best.



from attack.

As with all our products, our conservatories come with the latest security features (see diagram 2). All vulnerable opening windows are fitted with anti-jemmy devices in combination with a multi-point shootbolt locking mechanism, and all doors feature a multi-point door lock with three hooks, twin opposing roller cams and three deadbolts. We also fit high security door cylinders, which are proven to resist the growing threat of lock bumping, picking, drilling and snapping. And, to give you complete peace of mind, we add the visible deterrent of a high security handle, which protects the cylinder

Our conservatory showroom on Rockingham Street will provide you with inspiration and our experienced showroom staff can advise you on the best choices for your home.



Managing Dir

ector, lan Hunter and son





dwardian conservatories are our most popular design, as they provide optimum floor space with their square fronted corners - allowing more room for decorations and furniture.

The pitch of the roof and the direction of the ridge can be altered to ensure the design suits virtually any property - even those with height restrictions such as bungalows.



Victorian conservatories are both classic and elegant, and the designs are versatile enough for all styles of property. The angled roofs are softened by facets that provide a more styled, rounded look, and you can choose three or five facets – either equal sized or wide fronted styles.

All of our Victorian conservatories are custom-made, allowing you to choose the position of the doors, the glazing in your roof and the colour of your frames to create an individual design which is perfect for your home.









The Gable-Fronted conservatory design is a variant on the popular Edwardian conservatory. The high pitch of the roof creates a really imposing sense of height and space. If you have only a limited area available for your conservatory, then this design can be the perfect solution.

The front feature of the Gable conservatory is traditionally made to resemble the sun rising (sunburst) however there are many other designs available to suit individual tastes.



Lean-To conservatories feature clean lines and a timeless appearance making them a perennially popular choice. These are the simplest in terms of design and are a cost effective solution if you are working to a limited budget.

The Lean-To conservatory has a low pitched roof, making it ideally suited to bungalows or houses restricted by height. Even though they are the simplest in terms of design, you still have the benefit of being able to choose from a wide range of sizes and styles. From floor to ceiling frames, or a brick wall, to the location of your doors, the choices are endless providing you with a beautiful finished room.



range of individual design options are available.



The latest contemporary **Orangeries** from Sheffield Window Centre combine all the benefits of a conventional extension with the additional light and spacious feel of a conservatory.

As with all our products, each Orangery is custom made, so from choosing the location of your doors to selecting the right decorative corner posts or brick pillars, the choices you make will provide you with a unique living space for your home.



Whether you want to keep the weather from your door or simply need somewhere to keep all those coats and shoes, why not consider one of our individually designed and made to measure **Porches**.

Each one is bespoke to suit the character and style of your home and you can choose from a gable end, lean-to or hipped design with a tiled or uPVC roof.









It is the huge progression in **Glass** technology over recent years, which has helped to transform conservatories from the summer garden rooms that they once were, into comfortable all year round living spaces. The specialist glass units we use in our roofs and frames have both thermal and reflective properties, so they keep the heat inside your conservatory during the winter and shield most of the sun's rays in the summer.

You can choose a self-cleaning option to keep your roof looking its best all year, and you even have a choice of subtle glass tints including Aqua, Bronze, Blue, Satin or Neutral to suit any style of property.



The clever new 'Livin Roof' concept provides complete design flexibility, and seamlessly combines the benefits of a glass roof and a solid roof in one energy efficient solution.

It is manufactured using a combination of insulated composite external panels and advanced performance glass, that can either be installed onto a suitable existing structure, or incorporated into a new one.

Each Livin Roof is unique because you have the flexibility to decide how many solid panels and how much glass you want depending on how you plan to use the room. There are also a number of lighting options, and you can have either a vaulted or a suspended ceiling.










ur energy efficient, lightweight **Tiled Roof** system lets you create a room that can be used all year round and also has the look and feel of a conventional extension – you can even choose from a wide selection of tiles to match your home. Inside, it can be personalised with a choice of plasterboards or tongue and groove panels and with a variety of lighting.

The beauty of our lightweight tiled system is that it can be installed onto a suitable existing conservatory frame, enabling you to easily transform your old conservatory into a stunning new room, which you can use every day.



Polycarbonate still remains a popular and cost effective choice for roofs and, like glass, it comes in a variety of tints, with heatguard options that will retain heat, whilst also reflecting the rays of the sun.

You can see examples of some of our recent installations in this brochure but, to really be inspired, why not come down to our Rockingham Street showroom and see some of the roofs we offer for yourself? Our highly experienced team will be able to guide you through the different features of all of them and help you make the right choice.





Our conservatories come in a wide range of colours and are also available with a grained effect, which means they look like traditional timber, but have all the modern advantages of uPVC, such as being more secure, thermally efficient and virtually maintenance free.

Our most popular colours are; Rosewood, Golden Oak, Anthracite Grey, Cream and Irish Oak. All our colour choices are available with white on the inside if required.

Once you have chosen your new conservatory, it's important to also select the right finishing touches to really make it stand out. **Window and door handles** are available in a range of colours including White,

Black, Chrome, Silver and polished or brushed Gold.

A range of **sockets and light fittings** is also available.
Please call in to one of our showrooms for more information.

ere at Sheffield Window Centre, all of our conservatories are made-to-measure. This means that we are able to produce completely unique and bespoke designs. With so many shapes, sizes, colours and finishes to choose from, the possibilities are endless! Over the next few pages are just a few examples of conservatories we have manufactured in the past, to give you some ideas and inspiration for your own home.



White Edwardian with small wall, French doors and



White 5 facet Victorian with French doors and top openers with bevelled glass design



White Edwardian with French doors, no transom and panoramic frames at the front



White Edwardian with tall frames, transom, French doors and top openers



White 3 facet Victorian with internal Georgian fret and single door



Rosewood Edwardian with small wall, French doors and top openers in front frame



Cream Edwardian with French doors and mock sash top openers



Rosewood Victorian with French doors and top openers with lead and bevel glass design



White Edwardian with small wall, inline sliding patio doors and openers in the side frames



White Edwardian with small wall, French doors and top openers



White Victorian with French doors and internal Georgian arched fretwork design



White Gable Fronted with sunburst, French doors, top openers and internal Georgian fretwork



White Gable Fronted with French doors and large push out windows



White Bespoke Gable Fronted with French doors and top openers



White Bespoke Gable Fronted with French doors and top openers



White Lean-To with single door and top openers



Large Rosewood hipped Lean-To with small wall, French doors and openers in front frame



White Lean-To with low wall, inline sliding patio and large push out openers



Rosewood Lean-To with off set French doors and top openers



White P-Shaped Victorian style with low wall, inline sliding patio, and large push out openers



White P-Shaped Victorian style with French doors and large push out openers



Rosewood Bespoke P-Shaped with French doors and top openers



White P-Shaped with French doors and top openers with internal Georgian fret design



Rosewood Bespoke design with French doors, top openers, sunburst and bevelled glass design



Two storey conservatory with panoramic panels, French doors and windows with top openers



White Bespoke with French doors, top openers and brick columns



White Bespoke pool room with low wall, French doors and top openers with internal fret



Rosewood Orangery with French doors, external fret and top openers



White Orangery with 4 panel bi folding doors and tilt and turn windows



Rosewood Orangery with French doors and panoramic sidelights and large push out windows



White Orangery with French doors and internal fret work



Porch with hipped tiled roof and white uPVC door and windows with internal fret



Lean-To style Porch with white windows and uPVC door



Gable Fronted Porch with tiled roof and a Rosewood composite door and windows



Lean To style Porch with tiled roof and Rosewood uPVC door and windows



Call us on: 0114 281 3333































